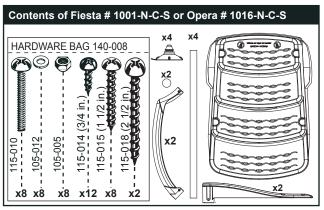
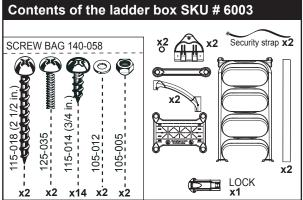
## FIESTA 1001-N-C-S / OPERA 1016-N-C-S WITH CLASSIC 6003

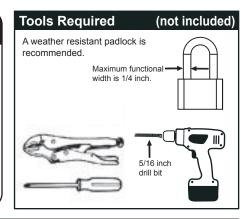






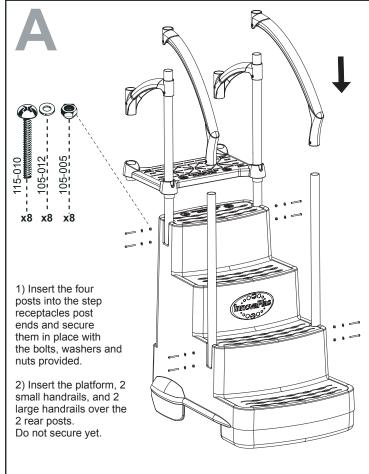
## **A** WARNING

- ◆ Do not dive or jump from step or ladder.
- ◆ Use BATTERY operated tools to avoid electric shocks.
- ♦ Install step on flat surface, following the manufacturers instructions.
- ◆ Remove step from pool during freezing climate season.
- ◆ Manufacturer cannot be held responsible for injuries caused by abusive use of product.
- ◆ Ask your city about specific regulations that apply to your above-ground pool and ladder.

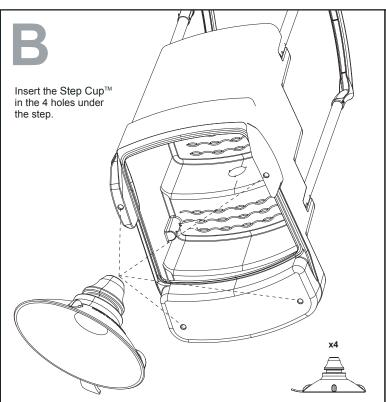


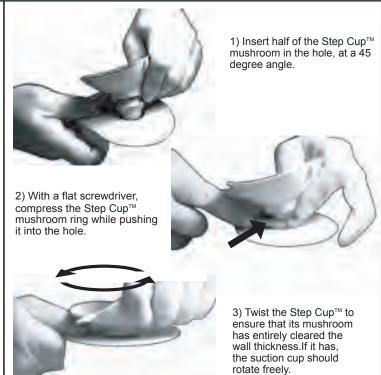
## Fiesta - Classic 6003 shown. Instructions also compatible for Opera - Classic 6003





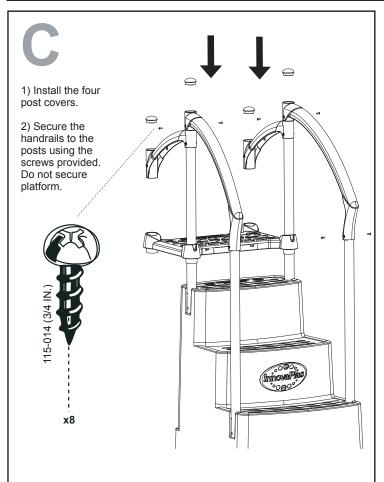
REV. 29/03/11

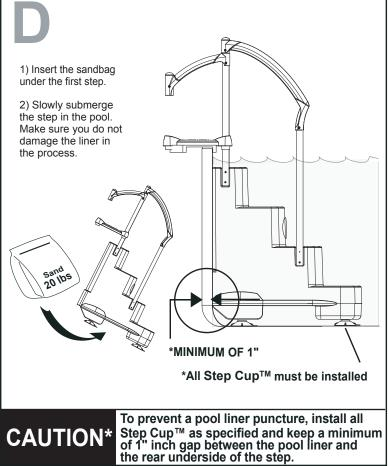




**CAUTION** 

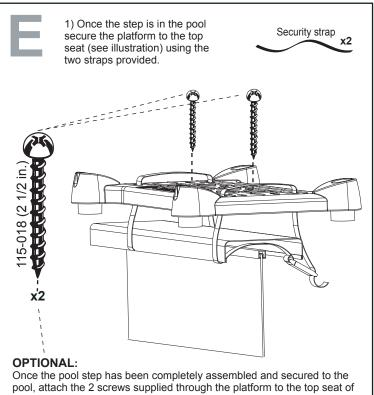
Failing to install the Step cup™ will greatly reduce the steadiness of the step and will void the manufacturer warranty.



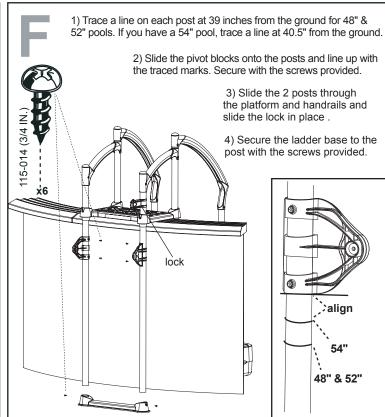


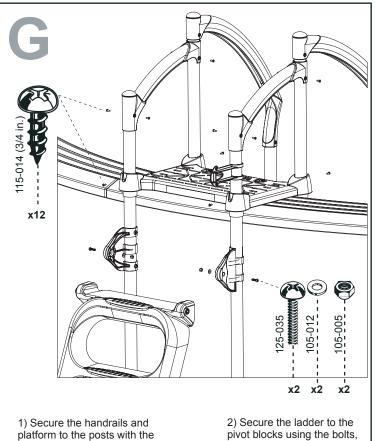


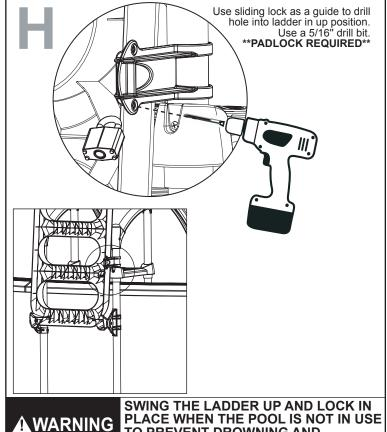
REV. 29/03/11



your pool to provided a more rigid assembly.







WARRANTY 1 year on the ladder

and step. 1 year on the hardware.

TO PREVENT DROWNING AND

UNAUTHORIZED ENTRY.

REV. 29/03/11

screws provided.

washers and nuts provided.